

NEW GLOQUBE® PLUS

Glow discharge for TEM grid preparation





The GloQube® Plus is a cost-effective, compact and easy to use glow discharge system, designed to fulfil the needs of laboratories with TEM.

The primary application of the GloQube® Plus is to modify the surface of TEM grids in a way that it meets requirements for successful imaging of a variety of macromolecules. Integrated into one system, the two chambers enable the user maximum flexibility to choose which sample preparation technique they want to use: glow discharge in-air or in-chemical vapour, without downtime for cleaning or the risk of contamination and loss of samples.

The in-chemical vapour glow discharge doesn't just help with retaining molecules on the TEM grids, but it also allows the user to control the orientation and conformation. With automatic vapour control, the system ensures accurate concentrations of chemical vapour in the plasma, producing reliable and reproducible results.

Two chambers designed into one easy to use package provides a smaller footprint for the workflow space and no cross-contamination between the chambers.

RECOMMENDED APPLICATIONS

- Hydrophilisation and cleaning of TEM grids carbon support films* for better sample spreading
- Improved adhesion and orientation of proteins, nucleic acids and antibodies
- TEM grid preparation for nanoparticle studies
- * Typically: Formvar®, Lacey Carbon, Holey Carbon, Continuous Carbon, Quantifoil®

BENEFITS

The complete system for all your glow discharge needs.

- Short in-air cycle time
- Second chamber for separating in-air and in-vapour processes
- No cross-contamination between chambers due to post-process flush cycle
- Automatic vapour delivery ensures reliable and reproducible results
- Purge cycles reduce water vapour and oxygen concentrations, ensuring excellent yield of specifically orientated macromolecules
- Adjustable slow vent time to minimise sample disturbance
- Optional fast vent for rapid process times
- Safe handling of reagent
- Three level adjustable height sample stage ensures repeatable results

Features


Glow discharge treatment for electron microscopy sample preparation:

- Automatic control of vapour and air introduction
- Flush and purge cycles of vapour chamber and gas line
- Two chambers for separate in-air and in-vapour processes without contamination*
- Fully automatic
- Loaded with typical standard recipes
- Password protected user profiles and programmable user recipes

- Negative and positive discharge modes
- Single door for easy sample loading
- Adjustable three height sample stage
- Intuitive touch screen control
- Safe vapour delivery using septum-sealed vials
- Automatic valving between chambers to prevent cross-contamination
- Fast and/or soft venting options
- Extended warranty option



CONTACT ANGLE LEFT: POSITIVE DISCHARGE USING METHANOL SHOWS CARBON GRID LESS HYDROPHOBIC CONTACT ANGLE RIGHT: NEGATIVE DISCHARGE USING AMYLAMINE SHOWS CARBON GRID SURFACE HYDROPHOBIC



Glow discharge typical processes:

Surface State	Surface Charge	Atmosphere	Typical Applications
Hydrophilic	Negative	Air	Hydrophilisation and cleaning of carbon coated TEM grids
Hydrophilic	Positive	Air*	Nucleic acid adhesion to carbon films
Hydrophobic **	Positive	Alkylamine	Controlled orientation and improved adhesion of negatively charged proteins, antibodies and nucleic acids
Hydrophobic **	Negative	Methanol	Controlled orientation and improved adhesion of positively charged protein molecules (e.g. ferritin, cytochrome c)

^{*} Air followed by post-treatment with magnesium acetate by the user.

The GloQube® Plus is part of Quorum Technologies' internationally acclaimed EM Sample Preparation product range used by thousands of customers worldwide. Designed to provide high-quality solutions for SEM, TEM and thin-film applications. **These products are for Research Use Only.**

^{*} Only one chamber can be used at a time

^{**} Hydrophobic, as noted above, may represent a less hydrophilic sample of less than 90 degrees contact angle.

Twin chambers prevent cross-contamination

The GloQube® Plus uses a single door with two independent vacuum chambers and adjustable sample stages.

The in-air chamber is for simple glow discharge hydrophilic applications, while the in-vapour chamber is designed for hydrophobic (negative or positive) conversions, typically using reagents such as methanol and amylamine.

By utilising purge and flush cycles, we ensure contamination from the vapour chamber* does not affect the in-air chamber.





* For health and safety reasons when using the in-vapour chamber with chemicals the pump exhaust must be vented to a suitable external extraction system

Automatic valve

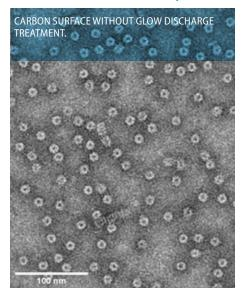
The automatic valve system allows greater control over the introduction of chemical vapour into the chamber. This results in reproducibility and repeatability of processing.

The self-contained nature of the septum-sealed chemical vials and the delivery system ensures minimal user contact and a high level of operator safety.**

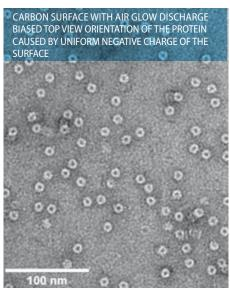
** Chemical preparation and disposal should be carried out in a suitable fume hood.



TEM images of the 20S human proteasome complexes, showing the effect of altering the surface charge of the carbon support film on the orientation of the protein. 2.5 nm of carbon film on Quantifoil 1.2/1.3 400 mesh was used as a support for the sample.



VISIBLE SOME SIDE VIEWS OF THE PROTEIN DUE TO UNEVEN CHARGE OF THE SURFACE.



BIASED- TOP VIEWS 20S PROTEASOME COMPLEX ADSORPTION ON IN-AIR GLOW DISCHARGE MODIFIED CARBON SUPPORT TEM GRIDS



BIASED SIDE-VIEW ORIENTATION OF THE PROTEIN CAUSED BY UNIFORM POSITIVE CHARGE ON THE SURFACE.

Loading could not be easier using a drawer-style chamber door and specimen stages. The stages are height adjustable and fitted with removable glass slide holders. The door and stages can be completely removed for convenience and to allow easy access for chamber cleaning.

Process control

The GloQube® Plus is an automated system, which has a recipe driven process control user interface for ease of use.

Filtered inlets ensure that delicate samples, such as carbon coated TEM grids, are not contaminated with particles or dust.

The GloQube® Plus requires a single vacuum pump working in the 0.1 to 1 mbar range and has a typical pump downtime to operational vacuum of 60 seconds and a total cycle time in-air of usually less than two minutes*. A 750 mm flexible stainless vacuum hose is supplied with the GloQube® Plus.

* Using a 30 second glow discharge process



Touch screen control – rapid data input, simple operation

New user interface has been extensively updated:

- Capacitive touch screen has improved sensitivity for ease of use
- User interface software has been completely revised, using a modern smartphone-style interface
- Comprehensive context-sensitive help screen
- USB interface allows easy software updates and backing up/copying of recipe files to **USB** stick
- Process log files can be exported via USB port in .csv format for analysis in Excel or similar. Log files include date, time and process parameters.
- · 16GB of flash memory can store more than 1000 recipes
- · Dual-core ARM processor for a fast, responsive display



Specifications

Dimensions

Instrument: 366 mm W x 364 mm D x 336 mm H **Pump (optional):** 391 mm W x 127 mm D x 177 mm H Footprint with pump: 366 mm W x 600 mm D x 336

Weight

Instrument: 19.4 kg (packed: 24 kg) **Pump:** 16 kg

Packed dimensions

500 mm W x 500 mm D x 590 mm H

Power

Requirements: 120 V 60 Hz, 15 A or 230 V 50 Hz, 10 A GloQube rating: 100-240 V AC 60/50 Hz 700 VA inc pump,

Pump rating: 115/230 V 60/50 Hz 450W

Display

115.5 mm W x 86.4 mm H (active area), 640 RGB x 480 (display format), capacitive touch colour display

Communications

USB interface

Chamber

100 mm W x 127 mm D x 100 mm H

Safety

Chamber vent inlets: Filtered air inlets with fast or slow vent options to minimise sample disturbance

Onboard reagent system: Reagents are contained in sealed glass vials to minimise exposure to hazards

High voltage safety interlocks: Hardware safety interlocked and software for process control

Vacuum

Vacuum control: Integrated Pirani guage Working vacuum range: 0.1 to 1 mbar

Vacuum pump minimum requirements: 5 m³/hr Inlet flange: KF 16

Pumping time: Typical pump down time to an operational vacuum 0.1 mbar in less than 60 seconds

Vacuum isolation: Isolation valves to switch vacuum and prevent process chamber cross-contamination

Glow discharge processes

Plasma current: 1-50 mA HV power supply: 30 W Maximum voltage: 800 V

Electrode polarity - clean chamber: +/-Electrode polarity - vapour chamber: +/-

Sample stage: 125 mm x 100 mm with a location for two glass slides 25 mm x 75 mm and a 36 place grid holder.

Pump hold time: 0-72 hrs Plasma process time: 1-900 seconds



sales@quorumtech.com

quorumtech.com